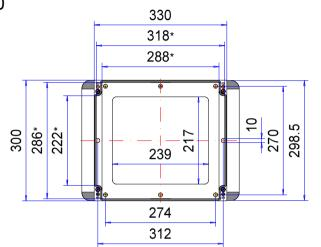
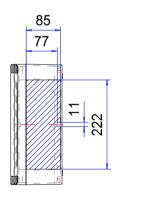
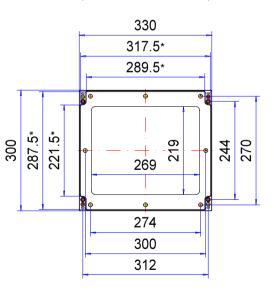
# Enclosure series commandCASE

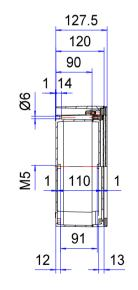
Type: CCV 300

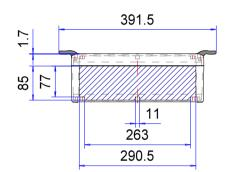
Material-No.: 195.300.000

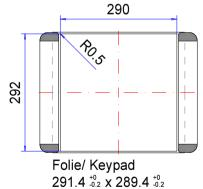












\* Please note: Mould slope for casting ejection, dimensions in the amount of the bottom !

| Enclosure material  | GD-AI Si 12 (DIN 1725)                                |     | Gasket             | Dosed, PUR                                      |
|---------------------|---|-----|--------------------|---|
| Lid screws          | 4x stainless steel 1.4567 (V2A), captive              |     | Ingress protection | IP66 EN 60529                                   |
| Lid supports        | 2x Polypropylen (PP), window grey                     |     | Weight             | 4.134 g   |
| Design grip "wings" | 2x Aluminium anodized, 4x edge (POM), anthrazite grey | · · | Coating            | Powder coating RAL 7035, light grey             |
| Assembly screws     | 5x M5x8, galvanized steel                             |     | Tolerance          | GTA 13/5 DIN 1688-4 (outside dimensions ±0,5mm) |







# 195.300.000 commandCASE CCV 300



#### Product overview

| Material         | Aluminium      |
|------------------|----------------|
| Protection Class | IP 66/EN 60529 |
| Color            | RAL 7035       |
| Certifications   | UL (optional)  |
| Length (L)       | 330 mm         |
| Width (W)        | 300 mm         |
| Height (H)       | 120 mm         |
| Weight (g)       | 4134 g         |





# commandCASE

THE MODERN OPERATING AND CONTROL ENCLOSURE

#### IP 66

#### The key product features:

- Enclosure material: diecast aluminium
- Enclosure surface: powder coating, RAL 7035
- Ergonomically shaped design handle bars
- Practical quick-acting closure
- Version CC: hinged lid with quick-action closure
- Version CCS: hinged lid, screw-fixed from the rear section
- Version CCV: fixed lid, screw-fixed from the rear section
- · Connection to the suspension systems profiPLUS or tarSMART
- · Integrated recess in cover for membrane keypad or front plate
- Enclosure seal: PUR

---

commandCASE is an elegant and economic range of diecast command and control enclosures. The highly attractive design perfectly matches our profiPLUS suspension arm system, or other modern arms systems. All models feature ergonomic handles on the front for easy positioning when suspended.

The range is available in three versions: with hinges and quick-action closure (also lockable), with hinges and screw fixing or as a fully screw fixed version. Lid supports provide strain-relief. The front is recessed to accommodate a membrane keypad, front plate or display panel. At the rear the screw channels are fitted with cover caps which also serve as edge protection. Threaded screw bosses are provided inside for mounting assemblies and components. Mounting plates, matching cable glands and other accessories are also available.

We can supply commandCASE enclosures fully customised to your requirements.

### Enclosure sizes

6 sizes in 3 variants

#### Additional info

Designer handles

Integrated recess in the lid for membrane keypad or front plates End caps made from polyoxymethylene (POM), RAL 7016 anthracite grey Integrated lid support, PP (polypropylene), RAL 7040 window grey Optional: Quick-acting closure and hinge, narrow side (side W)

#### Enclosure

Die-cast aluminium alloy EN AN-44300 DIN EN 1706 (GD Al Si 12/DIN 1725) 1° mould slope for casting ejection > internal circumference dimensions decrease by 1° towards enclosure bottom.





## Fastening

On a ROLEC suspension arm system or directly attached to the wall in the version with lock and hinge - with or without designer handles

Internal mounting M5 fastening thread on the enclosure base and in the lid

Ingress protection IP 66 / EN 60529

Gasket PUR

# Surface

Powder coating RAL 7035, light grey Optional: Special colours Optional: Corrosion protection

# Customising

Learn more about our full customising service for installation-ready enclosures

# **Full-Service-Products**

Customization according to your wishes.





Everything begins with individual advice. We'll be pleased to support you with your project and find solutions for every requirement. Customer-specific solutions are our speciality.



Test our products with your internal mounting. We'll be pleased to send you a sample enclosure for inspection with no strings attached.



We'll manufacture every enclosure for you according to your exact specifications - whether they involve precise drilling or large tolerance.



Thanks to our modern CNC production, we can quickly and efficiently mill custom-fit cut-outs and contours to match your exact specifications.



Our services also include engraving your logo and other elements, which we can of course perform in any colour you desire.



We can process stainless steel enclosures and plates quickly and reliably according to your individual requirements thanks to our in-house lasering centre.



We can powder coat enclosures, command enclosures and suspension systems in any RAL colour you desire. Custom colours are of course also possible.



We can also paint all our enclosures in any RAL colour you desire. The application of primer and special colour

structures are possible, as well.



If desired, we can apply your logo and lettering or other markings using serigraph printing.



Digital printing is particularly worthwhile for low-volume order s and for realising complex pa tterns or images.



We offer our conFORM low-price standard EMC enclosure to protect your internal mounting against electromagnetic radiation. On request, we can also supply an EMC-compliant version of any other ROLEC enclosure.

If you have any requirements for services not listed here, please ask us. Customer-specific solutions are our speciality. We also are keen to take on unusual tasks.

We will help you with those challenges that many others would give up on.

**Our Service** 



We are able to offer the right made-tomeasure display for all our enclosures - in varying sizes and degrees of robustness depending on the application.



ROLEC's portfolio also includes matching front plates, mounting plate, supporting rails and terminal blocks as well as a range of cable glands, blanking plugs etc.



Would you like to have all your components supplied already assembled? No problem. Our assembly team will be pleased to perform all assembly work on your behalf.